

# **VACATIONER XE**

# TOP FEATURES

- (2) Roof-Mounted, High-Efficiency Ducted, 13,500-BTU Heater w/Chill Grille
- Auto Generator Start
- Drop-Down Queen Bed
- Manual Day/Night Roller Shades Throughout
- Side-View Cameras
- 40" Flat-Screen LED TV (Living Area)
- Residential Refrigerator
- 50-Amp Electrical Service & Power Cord w/1,200-watt Inverter (32A, 34S)
- 50-Amp Electrical Service & Power Cord w/2,000-watt Inverter (36D, 36F)
- Exterior Kitchenette w/Mini Fridge, Microwave, Cabinet Storage, and Pull Out Counter Surface (36D)





# This is living.

The 2018 Vacationer XE was built for Holiday Rambler owners looking for the finer things in life. A soft-touch sofa in the living area helps you relax in front of a 40" flat-screen LED TV, while a queen or king-size bed (depending on the model) with underneath storage and overhead reading lights awaits you in the master bedroom. With four floorplans available, you're sure to find the whole coach solid-surface countertops and day/night double roller shades perfect additions to an already welcome retreat.

# **VACATIONER XE FLOORPLANS**

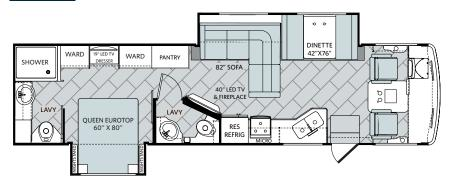


Options: 105, 113, 126, 186



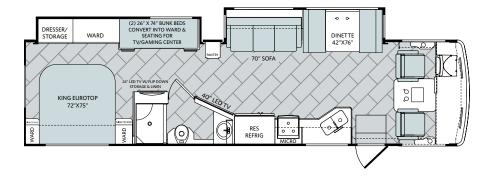
34S

Options: 105, 113, 126, 186



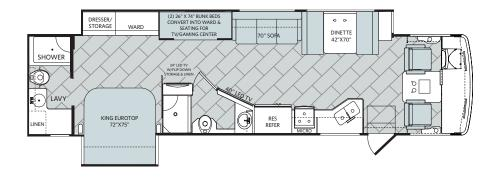
36D

Options: 113, 186



36F

Options: 113, 126, 186



## Available Options





W/OVEN



OPT. 126 WASHER/DRYER



OPT. 186 DRIVER/PASSENGER PEDESTAL TABLE

# **VACATIONER XE STANDARDS AND OPTIONS**

#### INTERIOR THROUGHOUT

- 12V Water Pump, On Demand
- 12V USB Charging Outlets Throughout
- 10 Gallon Propane Water Heater w/Electronic Ignition
- (2) 13,500 Btu/h Ducted Air Conditioner w/Chill Grill
- 20.000/30.000 Btu/h Furnace (34S, 36F)
- 34.000/20.000 Btu/h Furnace (36D)
- 34,000 Btu/h Single Furnace (32A)
- · AC/DC Load Center
- Accent Panel w/Chair Rail (Select Models) · Auxiliary Batteries w/Disconnect Switch
- Energy Efficient LED 3" Puck Flush Mount Liahtina
- 1200 Watt & Invertor, 60 AMP Converter Power (32A & 34S)
- 2000 Watt & Invertor, 100 AMP Converter Power (36D & 36F)
- · Dedicated Full-Length, Metallic A/C Ducting
- Deluxe Roller Bearing, Full Extension Drawer Guides & Transit-Ship Locks
- Fantastic® Power Vent w/Wall Switch (Multiple Locations)
- · Generator Auto Changeover

• 12V & USB Accessory Ports

Switch on Dash

· Auto Generator Start System

Auxiliary Emergency Start Assist

• Dash Radio - 6" Jensen Touch

w/AM/FM/CD/DVD/Bluetooth

Including USB & Aux Inputs

Power Controls – Lexinaton

· Driver Side Console w/Integrated

Driver/Passenger Cup Holders,

Screen & Premium Sound System

Driver Captains Chair - Soft Touch

Magazine Rack & Solid Surface Top

Reading Lights, Sun Visors, Power

Roller Shade & Manual Day/Night

· High Output Dash Heat & Air Conditioning

w/Reclining Back, Swivel & 6-Way

· Hide-A-Loft Drop Down Queen Bed

**DRIVER CONVENIENCE** 

• 110-Volt AC Outlet at Passenger Area

- · Interior Soft-Touch Vinul Ceiling w/Ducted Air
- · Hardwood Crown Moldina Throughout at Ceiling
- Hardwood Fascia
- · Hardwood Drawers
- · Hardwood Raised Panel Cabinet Doors Upper & Lower w/Hidden Hinges
- · Manual Day/Night Double Roller Shades Throughout Black
- · Ozite Lined Shelves in Overhead Cabinets
- Polished Solid Surface Countertops Single Location Monitor Panel w/ LPG, Battery Disconnect Switches,
- Tank Level & Battery Readout Tuff-Pex™ Plumbing System
- · Whole Coach Water Filtration System
- Water Heater Bypass Valve
- Fresh Water System Winterization · Vinyl Flooring
- · Water Pump w/On/Off Switches at Monitor Panel & Lavu
- Window Treatments
- OPTIONS
- · CSA Package (Canadian Specs)\*\*
- Satellite Radio (Subscription Required)

Intense Halogen Projector Headlamps

Lexington Soft Touch w/Reclining

• Passenger Armrest w/Integrated

Magazine Rack, Cup Holder &

Power Heated Mirrors w/Remote Switch

· Radio Switch Main/Auxiliary Power

Passenger w/Adjustable Straps

· Passenger Captains Chair -

• Seat Belts - 3 Point Driver &

· Windshield Wipers w/Delay

Premium Radio Uparade

Back & Swivel

Solid Surface Top

Rearview Mirrors

**OPTIONS** 

· Steering Wheel w/Tilt

#### **GALLEY** continued

- Refrigerator 18 cu. Ft. Residential Stainless Steel w/2000W Pure Sine Inverter w/Remote (36D, 36F)
- Residential Single Handle Faucet w/Pullout Sprayer
- Satin Nickel Finish Cabinet Hardware
- Sink Cover/Cutting Board
- · Slide-Out Dinette Bins w/Latches
- Toe Kick at bottom of Cabinets
- Waste Basket **OPTIONS**
- 3-Burner Range w/Oven ILO Drawers
- Refrigerator 8 cu. ft. 2-Door Wood Insert - Dometic (32A, 34S)

#### **BEDROOM**

- 24" Bunk Area LED TV w/Remote DVD, Game System, & Satellite Receiver Connections (36D, 36F)
- · 32" Bedroom LED TV w/ Connections To Add Satellite Receiver and DVD (32A)
- 19" Bedroom TV (34S) • Bedspread w/Integrated Shams & Accent Pillows
- · Bunk Bed w/Privacy Curtains (36D, 36F) · Bunk Beds w/5" Foam Mattress (36D, 36F)
- Designer Headboard
- King Size Dream Easy Mattress (32A, 36D, 36F)

- · Remote Generator Start Switch
- **OPTIONS**

- · Lift Up Bed w/Under Bed Storage Queen Size Dream Easy Mattress (34S)
- · Reading Lights in Bed Overhead Cabinet
- Solid Surface Nightstand Tops
- · Washer/Dryer Combo (32A, 34S, 36F)

## **BATHROOM**

- · Accessories: Towel Bar & Toilet Paper - Satin Nickel
- Bath Door w/Residential Passage Lock • Deluxe Hardwood Medicine
- Cabinet w/Mirror · Fiberglass Shower
- · Glass Shower Door Rain Glass
- · Metal Shower Head w/On/Off, Sliding Adjustable Bar, Soap Dish & Matching Dual Valve Faucet
- Residential Brushed Nickel Single Handle Faucet w/Large Sink
- · Residential Porcelain and/or Stainless Steel Lavy Sink
- Residential Water Saver & Vacu-Flush Porcelain Toilet
- · Shower Skylight/Roof Vent w/12V Fan

#### **EXTERIOR THROUGHOUT**

- · ABS Wheel Well Skirts
- Jack Antenna
- · Automotive Stule Soft Dash
- · Automotive Style Windshield Wiper Sustem
- · Awning Single Wall Mounted Lealess Patio Awning w/LED Lighting & Wind Sensor Retract
- Awning Slide Out Toppers Above All Slide Outs
- (4) 6V Deep Cycle House Batteries
- · Black Instrument Gages w/ **Electronic Information Center**
- · Black Water Tank Flush
- · Corrosion Resistant Steel Lugagae Door Hinges
- · Deadbolt Lock & Frameless Window
- · Door Side Area Patio Light
- · Driver Side Area Patio Light Above Service Center
- Entrance Door Radius Trimmed Door w/Black Interior & Black Screen Door, w/Rotary Latch
- Exterior Lighted Power Entry Step · Exterior Kitchenette w/Mini Fridge, Microwave, Cabinet Storage, and
- Pull Out Counter Surface (36D) Exterior Service Station - Including Water Pump Switch, Exterior Shower, Black Tank Flush, Citu Water Hookup & Drainage Valves
- Exterior Wall Mounted Entertainment Center - w/32 LED TV. AM/FM/CD/ DVD Radio
- Front/Rear Clearance & Marker Lighting
- Front/Rear Mud Flaps

- Formed Grille & Air Intake
- · Gravity Water Fill
- Hitch Capacity of 5,000# w/7-Way Round Tow Connection
- Intense Halogen Projector Headlamps w/LED Accents Large Lighted Roto-Molded
- Polyethylene Compartments
- One Piece TPO Domed Roof
- 4-Color Premier Full-Body Paint
- Fiberglass Aerodynamic Front Cap w/Automotive Head Lighting,
- Seamless Mounting, & Hood Insert
- Fiberglass Rear Cap w/Automotive Lighting Side-Swina, Insulated Aluminum
- Luggage Doors w/Single Paddle Latch Tinted Slider Driver & Passenger Windows
- Under-hood Utility Light
- 12V 3GPM High Capacity Shurflo Water Pump
- · Large Dark Tinted Frameless Single Pane **OPTIONS**
- DSS Auto-Locating Stationary Satellite Dish - Wineguard
- Dual Glazed Windows
- · Neutral Loss Protection
- · Tankless Water Heater
- King Stationary Satellite System
- · Roof Vent Rain Cover

### SAFETY/CONVENIENCE

- 50 Amp Electrical Service & 30' Power Cord
- AC Duplex GFI Receptacle on Patio Side
- Acrylic Grab Handle at Entry Door
- Amber Porch Light w/Interior Switch Automatic Hudraulic Levelina Jacks
- Automotive Safety Glass
- Dautime Running Lights
- · Entry Door w/Screen Door & Deadbolt Lock
- High Mounted Large LED Taillights
- Power Electric Step
- Radius Tinted Windows

# **LIVING ROOM**

• 40" Flat Screen LED TV

Black Roller Shades · Electronic Cruise Control

- Electric Fireplace (32A, 34S, 36D)
- · Sofa Soft Touch Lexington L-Sofa w/Footrest & Air Bed (32A, 34S)
- Jack-Knife Sofa Soft Touch Lexinaton (36D, 36F)
- · Soft Touch Dream Dinette

## **GALLEY**

- 3 Burner Range w/High Output w/Cooktop Cover
- 1000W Stainless Steel Convection Microwave Oven w/Electronic Touch Pad
- Adjustable Shelves
- · Deep Double Bowl Under-Mount Stainless Steel Sink

- w/Large Drawers
- · Glass Tile Backsplash · Polished Solid Surface Countertops,
- Sink & Stove Top Covers
- Power Ceiling Vent Fan · Refrigerator - 11 cu. ft. Residential Stainless Steel (32A, 34S)

### SAFETY/CONVENIENCE

- · Rear Vision Cameras Mounted Into • 10 lb. ABC Fire Extinguisher · Battery Access Entry Step Cover
  - Battery Disconnect
    - Carbon Monoxide, Propane, & Smoke Detectors/Alarms
    - Earess Windows
- Entry Door Manual Roller Shade • Driver/Passenger Pedestal Table · Exterior & Interior Entru Assist Handle
- · GFI Circuit Protection

w/Rubber Entru Step

- Master Light Switch at Entry For All Storage Compartments
- Multiple Seatbelt Locations Steel Constructed Entru Step Box
- **STORAGE**
- Molded Cross Link Polyethylene Battery Compartment w/Lid
- · Pass Through Storage
- Rotocast Molded Storage Boxes

## **BODY STRUCTURE**

- · Basement Storage Lighting w/ Master Switch Inside Entru
- Corrosion Resistant Aluminum Tube Hull Framing
- . Dryseal™ Edge Coating Water-Wicking Wall Edge Coating
- · Electric Slide Out Systems • Ford 22,000lb Chassis w/320HP V10 • Full Coverage Heavy Duty Undercoating
- · Full Pass Through Storage w/Roto-Molded Construction
- Heated Fresh Water & Holding Tank Compartments Molded Entry Step
- Powder & Liquid Coated Steel Frame Chassis Construction Powerframes™ Precision Welding
- w/5-Point Build System Powerlock System<sup>™</sup> w/Interlocking
- Floor, Walls & Ceiling Radiused Entry Door
- Raised Space Frame Foundation • Rotational Molded Easu To Clean
- Service Compartment · Solid Bead-Foam Engineered
- Fit Insulation™ Vacu-Bond™ Aluminum Framed
- Sidewalls, Roof & Floor Construction

# **VACATIONER**

# TOP FEATURES

- Solid Surface Tops & Glass Tile Backsplash (Galley)
- IllumaPlex<sup>TM</sup> Electronic Control System w/App Control
- Auto Generator Start
- Power Driver Seat
- Recessed Cooktop w/Solid Surface Covers
- Oversized Window(s) in Galley and Living Room
- Stainless Steel Convection Microwave Oven
- Exterior Entertainment Center
- Residential Refrigerator
- Electric Fireplace (NA on 35P)

#### LX PACKAGE

- $\bullet \ Solid \ Surface \ throughout \ (added \ to \ night stands, \ side \ table, \ and \ end \ tables)$
- Onan 7.0 Generator
- $\bullet$  2nd 15K Btu/h AC w/Heat Pump (front AC in addition to the rear AC)
- Chrome Side Mirrors
- Chrome Luggage Door Handles
- Power Cord Reel
- Undercarriage Lighting (Doorside & Front)





# This is living.

For Holiday Rambler owners, every day is a vacation. This is truer than ever with the 2018 Vacationer, a mid-priced Class A gas made for full-time RV living. RV bliss begins in the galley with a large window, residential refrigerator and stainless-steel convection microwave oven. And what's not to love about the RV life when you can enjoy it sitting in front of the living room's electric fireplace or under the legless patio awning watching your favorite movies at the exterior entertainment center.

# **VACATIONER FLOORPLANS**

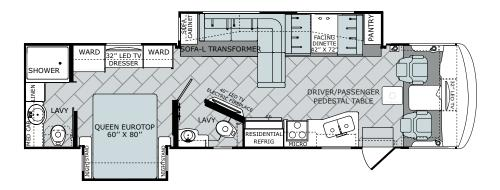
33C

Options: 113, 126, 833, 852



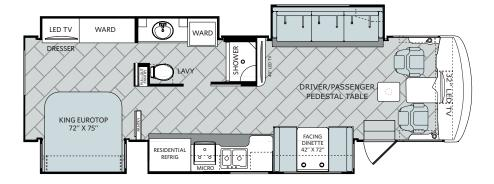
35K

Options: 113, 126, 833, 852



35P

Options: 113, 131, 208, 833



36H

Options: 113, 126, 833, 852

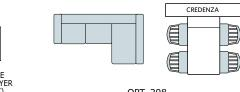


# Available Options









OPT. 208 L-SOFA W/FREE-STANDING DINETTE W/CREDENZA (35P ONLY)



OPT. 852 KING BED 72" X 80" (33C ONLY)

OPT. 852 KING BED 72" X 75" (35K, 36H ONLY)

# **VACATIONER STANDARDS AND OPTIONS**

#### INTERIOR THROUGHOUT

- 100-Gallon Fresh Water Holding Tank
- 10-Gallon Quick Recovery Water Heater w/Direct Spark Ignition (Gas/Electric)
- 120V/12V AC/DC Converter
- 13.500 Btu/h Front A/C
- 13.500 Btu/h Rear A/C w/Heat Pump
- 30,000/20,000 Btu/h Furnace (36H)
- 34.000 Btu/h Furnace (33C, 35K, 35P)
- · Blu-ray® Home Theater Sound Sustem (33C, 35K, 36H)
- · Mid TV Sound Bar (35P)
- · Deluxe Roller Bearing, Full Extension Drawer Guides & Transit-Ship Locks
- Demand Water Pump w/Filter
- · Dual Roof A/C High-Efficiency w/ Solar Panel, Chill Grills & Bedroom Heat Pump
- Energy Efficient LED 3" Puck Flush Mount Lighting Throughout
- Energy Management System
- Fabric Window Treatments w/Wood Accents Throughout
- Fan-Tastic® Power Roof Vent (Multiple Locations)
- Flat Interior Ceiling

A/C Heater Combo

Switch on Dash

Dash Fans

- Full HD Video System
- · Full-Length, Metallic A/C Ducting

**DRIVER CONVENIENCE** 

• 110-Volt AC Outlet at Passenger Area

· AM/FM/DVD Touch Screen Radio w/CD

• 12- Volt & USB Accessory Ports

Player, Satellite Radio-Ready Auto

· Auxiliary Emergency Start Assist

• Driver/Passenger Captain's Chairs w/

Baseball Stitch, Comfort Fit Foam

Design, & Reclining Back/Swivel

• Driver/Passenger Power Sun Visors,

Power Roller Shade & Manual Dau/

· Driver 6-Way Power Controls

Night Black Roller Shades

**LIVING ROOM** 

• 40" LED HDTV (Storage

· Entry Assist Handle

Facing Dinette

Behind-Select Floor Flans)

• Driver/Passenger Cup Holders · Driver/Passenger Reading Lights

• 32" LED HDTV in Front Overhead

• Electric Fireplace (33C, 35K, 36H)

Home Theater Sound System (33C, 35K, 36H)

Diamond Pattern Lumbar, Contrasting

• Auto Generator Start System

Battery Disconnect System

· Hardwood Crown Molding

- Throughout at Ceiling Hardwood Raised Panel Cabinet Doors Upper & Lower w/Hidden Hinges
- Hardwood Fascia
- IllumaPlex™ Electronic Control System w/App Control
- · Interior Soft-Touch Vinul Ceiling w/ Ducted Air
- Ozite Lined Shelves
- Polished Solid-Surface Countertops (Galley & Lavu)
- Manual Day/Night Double Roller Shades Throughout - Black
- Tuff-Pex™ Plumbing System
- TV Antenna w/Signal Booster
- Vinul Flooring
- · Wall Switches Panels
- Water Heater Bypass Valve
- Water Pump Switches in Multiple Locations • Whole-Coach Water Filtration System
- · Hardwood Drawers
- Window Treatments

#### **OPTIONS**

- · CSA Package (Canadian Specs)
- Winegard® Stationary Satellite System
- King Stationary Satellite System

• Driver/Passenger Pedestal Table

• Intense Halogen Projector Headlamps

• Radio Switch Main/Auxiliary Power

Rear Vision Cameras Mounted Into

· Removable Cockpit Floormat

Passenaer w/Adjustable Straps

• Seat Belts - 3-Point Driver &

• Soft-Touch Automotive Dash

· Windshield Wipers w/Delay

Power Heated Mirrors w/Remote Switch

Dual Monitor Panel in Dash

· Electronic Cruise Control

· High Output Dash Heat &

Air Conditionina

Rear View Mirrors

· Steering Wheel w/Tilt

#### **GALLEY**

- · Deep Double-Bowl Under-Mount Stainless-Steel Sink
- Demand Water Pump
- · Large Slide-Out Dinette Drawers w/ Latches - Under Dinette
- Larae Galleu Window
- Polished Solid Surface Countertops, Sink & Stove Top Covers
- Power Ceiling Vent Fan
- Recessed 3-Burner Cooktop
- · Residential Refrigerator w/Platinum Exterior
- · Single-Lever Galley Faucet w/ Pullout Sprayer Sink Cover/Cutting Board
- Stainless Steel Convection Microwave Oven
- Tile Backsplash w/Stainless Accents Toe Kick
- Wastebasket

#### **OPTIONS**

· 3-Burner Range w/Oven

#### **BEDROOM**

- 32" LED HDTV
- Bedspread w/Integrated Shams & Accent Pillows
- Designer Headboard

**BATHROOM** 

Cabinet w/Mirror

• Fiberalass Shower

- Dual Flat-Panel Monitors (36H)
- Exclusive Dream Easy Mattress Lift Up Bed w/Under Bed Storage
- Reading Lights in Bed Overhead Cabinets

· Accessories: Towel Bar & Toilet

Bath Door w/Residential Passage Lock

Sliding Adjustable Bar, Soap Dish

Paper Holders - Satin Nickel

• Deluxe Hardwood Medicine

Metal Shower Head w/On/Off,

& Matching Dual Valve Faucet

Glass Shower Door - Rain Glass

Handle Faucet w/Large Sink

Residential Brushed Nickel Single

Hardwood Bath Door/Trims

- Rear Speakers
- Remote Generator Start
- · Slide-Out w/2 Windows USB Port/120V Outlet

#### **OPTIONS**

• King Bed (33C, 35K, 36H)

Residential Sink

**OPTIONS** 

Surface Backsplash

• Residential Water Saver &

Porcelain Toilet (35P, 36H)

· Stackable Washer/Dryer (35P)

· Washer/Dryer Combo (33C, 35K, 36H)

· Residential Water Saver & Vacu-

Flush Porcelain Toilet (33C, 35K, 36H)

· Skylight in Shower/Roof Vent w/12V Fan

Solid-Surface Countertops w/Solid-

Toilet Tank San-T-Flush™ Sustem

### **AUTOMOTIVE** • 4-Point Automatic Levelers

Large Lighted Roto-Molded

• Exterior Wall Mounted

Drainage Valves

 Trailer Hitch w/7-Pin Electrical Hook-Up

Protective Front Mask

• Premium Full-Body Paint

• Prep for Roof-Mounting Satellite Dish

Luggage Doors w/Single Paddle Latch

• Tinted Slider Driver/Passenger Windows

12V 3GPM High Capacity Shurflo

· Large Dark Tinted Frameless Dual

Side-Swing, Insulated Aluminum

Solar Electrical Panel Prep

· Under-hood Utility Light

Roof Vent Rain Cover

Water Pump

**OPTIONS** 

Rear Ladder

· Surge Guard Transfer Switch

Pane Windows Throughout

### LX PACKAGE

- Onan® 7.0kW Generator
- 15,000 Btu/h w/Heat Pump Front A/C

**EXTERIOR THROUGHOUT** continued

Entertainment Center - w/32" LED

Cap w/Automotive Head Lighting,

Seamless Mounting, & Hood Insert

Fiberglass Rear Cap w/Automotive Lighting

Front/Rear LED Clearance & Marker Lighting

Polyethylene Compartments Latch Rods

Hitch - Capacity of 5,000 # w/7-

Way Round Tow Connection

TV. AM/FM/CD/DVD Radio

• 4-Color Premier Full-Body Paint

Fiberglass Aerodynamic Front

· Formed Grille & Air Intake

• Front/Rear Mud Flaps

· Gravity Water Fill

- Door Side & Front Undercarriage Lighting
- Power Cord Reel

- Exterior Chrome Package (Luggage Compartment Handles & Mirrors w/ Side View Cameras) Solid Surface Countertops Throughout

#### SAFETY/CONVENIENCE

- Amber Porch Light w/Interior Switch • Automatic Hydraulic Leveling Jacks
- Automotive Safety Glass
- Color Regr-Vision Camera w/One-Way Audio
- Dautime Running Lights
- Entry Door w/Screen Door &
- Deadbolt Lock • High Mounted Large Taillights
- · Hudraulic 4-Wheel Disk Brakes w/4-Wheel ABS
- Lighted Entry Assist Handle Power Electric Step
- Radius Tinted Windows · Under-hood Utility Lights
- · Utility Compartment w/Exterior Shower

#### **SAFETY/CONVENIENCE**

- 10-ABC Fire Extinguishers
- · Battery Access Entry Step Cover
- Battery Disconnect
- · Carbon Monoxide, Propane & Smoke Detectors/sAlarm
- · Egress Windows
- Entry Door Manual Roller Shade · Premium Radio Upgrade
- GFI Circuit Protection
- · Exterior & Interior Entry Assist Handle Master Light Switch at Entry For
- All Storage Compartments
- Multiple Seatbelt Locations

# **STORAGE**

- · Continuous One-Piece Compartment Bulb Seal
- Pass-Through Storage (Select Models)
- Rotocast Molded Storage Boxes

#### **EXTERIOR THROUGHOUT**

- 5.5 kW Onan® MicroQuiet Generator
  - 50-Amp Service
  - Fiberglass Wheel Well Skirts · Antenna - Unidirectional King
  - Controls Jack Antenna Automotive Style Soft Dash
  - Awning Single Wall Mounted Legless Patio Awning w/LED
  - · Awning Slide Out Toppers Above All Slide Outs
  - (4) 6V Deep-Cycle House Batteries Black Instrument Gages w/
  - · Black Water Tank Flush

- Door Hinges
- Daytime Running Lights
- Door Side Area Patio Light
- Driver Side Area Patio Light Above Service Center
- Entrance Door Radius Trimmed Door w/Black Interior & Black Screen Door, w/Rotary Latch, Exterior Lighted Power Entry Step
- Exterior Service Station Including Water Pump Switch, Exterior Shower, Black Tank Flush, Citu Water Hookup
- Neutral Loss Protection
- · One Piece TPO Domed Roof

#### **BODY STRUCTURE**

- · Aluminum Bus-Style Side Swing Luggage Doors
- Basement Storage Lighting w/Individual Switches and Master Switch Inside Entry · Corrosion Resistant Aluminum Tube
- Hull Framina • Dryseal™ Edge Coating Water-Wicking
- Wall Edge Coating · Electric Slide Out Sustems
- Full Coverage Heavy Duty Undercoating · Full Pass Through Storage w/Roto-
- Molded Construction · Heated Fresh Water & Holding Tank Compartments
- · Steel Constructed Entry Step Box

- Powder & Liquid Coated Steel Frame Chassis Construction
- · Power Platform® Construction
- Powerframes™ Precision, Welded Aluminum Interlocking Frames
- Powerlock System™ (Interlocking Floors, Walls, & Ceiling)
- Radiused Entry Door
- Raised Space Frame Foundation • Rotational Molded Easy To Clean
- Service Compartment Solid Bead-Foam Engineered Fit Insulation™
- Vacu-Bond™ Aluminum Framed
- Sidewalls, Roof & Floor Construction

# Mid TV Sound Bar (35P)

- · Adjustable Cabinet Shelves
- Brushed-Nickel Finish Cabinet
- · Convenient Galley Slide-Out Cabinet w/Shelf (Select Floor Plans)

- · Oversized Windows · Residential Seat Stulina
- · Sofa w/Diamond Pattern Lumbar Contrasting Baseball Stitch & Comfort Foam Design

**OPTIONS** 


- Free-Standing Dinette w/Credenza
- L-Sofa / Free-Standing Dinette w/Credenza
- **GALLEY** continued
- Hardware & Faucet

- 2,000-Watt Pure Sine Inverter Corrosion Resistant Steel Luggage
  - Deadbolt Lock & Frameless Window
- Automotive Style Windshield Wiper System
- Lighting & Wind Sensor Retract
- **Electronic Information Center**

# **DÉCOR & EXTERIOR OPTIONS**









2 | Accent 3 | Bedspread 4 | Countertop 5 | Flooring 6 | Carpet 1 | Sofa

# **VACATIONER XE**









Sonic Streak



# **VACATIONER**









Sandstone



# **WEIGHTS AND MEASUREMENTS**

MODEL	32A	345	36D	36F	33C	35K	35P	36H
Wheelbase (inches)	208"	228"	228"	242"	208"	228"	252"	242"
Front GAWR (lbs) <sup>2</sup>	8,000	8,000	8,000	8,000	8,000	8,000	9,000	9,000
Rear GAWR (lbs) <sup>2</sup>	15,000	15,000	15,000	15,000	15,000	15,000	15,500	15,500
GCWR $(lbs)^3$	26,000	26,000	26,000	26,000	26,000	26,000	30,000	30,000

5,000

500

80

# FORD® CHASSIS

Model: Ford

**CHASSIS** 

Engine: 6.8L Triton V10

Hitch Rating Weight (lbs)†

Tongue Weight (lbs)\*

Fuel Capacity (gal)

Transmission: Ford 6-Speed, Automatic w/Overdrive

Alternator: 175 Amp

5,000

500

80

Torque: 460 lb.-ft. @ 3,000 RPM Horsepower: 320 HP @ 3,900 RPM

**VACATIONER** 

5,000

500

80

5,000

500

80

5,000

500

80

5,000

500

80

# DIMENSIONS & CAPACITIES VACATIONER XE VACATIONER

5,000

500

80

**VACATIONER XE** 

5,000

500

80

MODEL	32A	345	36D	36F	33C	35K	35P	36H
Overall Length (inches) <sup>4</sup>	34' 8"	36' 2"	36' 2"	38' 8"	33' 8"	35' 8"	35' 8"	37'
Overall Height with A/C)	12	12	12	12	12' 10"	12' 10"	12' 10"	12' 10"
Overall Width (maximum) <sup>5, 6</sup>	102"	102"	102"	102"	102"	102"	102"	102"
Interior Height (maximum)	82"	82"	82"	82"	84"	84"	84"	84"
Interior Width (maximum)	96"	96"	96"	96"	96"	96"	96"	96"
Patio Awning Width	18'	18'	18'	18"	17'	17'	15'	17'
Interior Storage (cu. ft.)	142	150	204	171	123	126	144	146
Exterior Storage (cu. ft.)	151	160	106	139	160	180	138	170
Fresh Water Holding Tank (gal)	60	60	60	60	100	100	100	100
Grey Water Holding Tank (gal)	37	37	37	80	58	58	46	58
Black Water Holding Tank (gal)	37	37	37	37	42	42	30	42
Appliance Propane Tank (gal) (WC) <sup>7</sup>	14	14	14	14	14	25	25	25
Water Heater Tank (gal)	10	10	10	10	10	10	10	10

# This is living.

At Holiday Rambler, your dream journey is our unwavering inspiration. Whether you're planning a rambling weekend getaway or imagining a cross-country holiday adventure, we know that owning a motorhome is a dream lifestyle. We take that dream seriously. **We focus on the idea of home**— **not the place, but the feeling.** Then we make sure to turn that feeling into one of the most envious getaways. Holiday Rambler. This is living...





Holiday Rambler is part of REV Recreation Group, a division of REV Group, Inc., a family of 26 industry-leading motor vehicle brands. At REV Group, we innovate, design and build products that connect and protect thousands of people every day—our trusted vehicles are engineered with the utmost rigor and precision to deliver the highest levels of performance, reliability, durability and safety.

#### DISCLAIMER

- 1. GVWR (Gross Vehicle Weight Rating) is the maximum permissible weight of this fully loaded motorhome. The GVWR is equal to or greater than the sum of the (UVW) unloaded vehicle weight plus the (OCCC) occupant cargo-carrying capacity\*.
- 2. GAWR (Gross Axle Weight Rating) is the maximum permissible loaded weight a specific axle is designed to carry.
- 3. GCWR (Gross Combined Weight Rating) is the value specified by the motorhome manufacturer as the maximum allowable loaded weight of this motorhome with its towed vehicle. Towing and braking capacities may be different. Refer to Holiday Rambler and chassis manufacturer's manuals for complete information.
- 4. Length measured from front bumper to rear bumper (excludes accessories).
- Excludes safety equipment and awnings.
- 6. Motorhomes feature a body width over 96" which will restrict your access to certain roads. Before purchasing, you should research any state and/or province road laws which may affect your usage.
- 7. Tank manufacturer's listed water capacity (WC). Actual propane capacity is 80% of water listing as required by the safety code.
- † The chassis manufacturer recommends the installation of a supplemental brake control system to activate the brakes on the vehicle or trailer you are towing. Hitch receiver ratings expressed are maximum for the hitch receiver installed and may require the purchase of additional equipment that is dependent on the weight of the towed load. Consult with hitch receiver manufacturer for further information.
- \* UVW and OCCC are found on the label containing the federal certification tag in each RV.
- <sup>#</sup> The Minimum Towable Load of this vehicle is the available weight capacity, up to GCWR, when the coach is fully loaded to maximum GVWR. However, if the coach is loaded to something less than maximum GVWR, that extra available weight capacity can be added to your Towable Load. For example, if your coach is loaded to 1000lbs less than maximum GVWR, your Towable Load increases accordingly. Do not exceed the hitch rating weight, GVWR or GCWR.
- \*\* Seatbelts and locations are shown in the brochure for display purposes only. Actual numbers and locations will vary by model.
- \*\*\* All 2017 REV Recreation Group motorhomes include a limited one-year/15,000-mile coach warranty and three-year/45,000-mile structural warranty, whichever occurs first, and is fully transferable for the first 12 months.

#### **CONTACT US**

To locate a dealer near you, visit our website at www.holidayrambler.com or call 1-877-252-4666. We can also be contacted at Holiday Rambler Customer Relations, P.O. Box 1007, Decatur, IN 46733.

IMPORTANT—PLEASE READ: Product information, photography and illustrations included in this publication were as accurate as possible at the time of printing. For further product information and changes, please visit our website at www.holidayrambler.com or contact your local Holiday Rambler dealer. Prices, materials, design and specifications are subject to change without notice. All weights, fuel, liquid capacities and dimensions are approximate. Holiday Rambler has designed its recreational vehicles to provide a variety of uses for customers. Each vehicle features optimal seating, sleeping, storage and fluid capacities. The user is responsible for selecting the proper combination of loads (i.e., occupants, equipment, fluids, cargo, etc.) to ensure that the vehicle's capacities are not exceeded.

www.holidayrambler.com